THE NATIONAL FINCH SOCIETY
SHOW CAGE PLANS - CAGE #3

FRONT
1/2" THICK X 3-1/8" X 17-1/2"
3/16" WIDE X 1/8" DEEP GROOVE
CUT IN ONE EDGE ONLY

LEFT SIDE
1/4" THICK X 9-3/4" X 16-1/2"
1/2" RADIUS ON ONE CORNER

RIGHT SIDE
1/4" THICK X 9-3/4" X 16-1/2"
1/2" RADIUS ON ONE CORNER
HOLE FOR DOOR LOCATED AS SHOWN
APPROX. 60° CHAMFER ON OUTSIDE SURFACE
ON FRONT EDGE OF DOOR HOLE

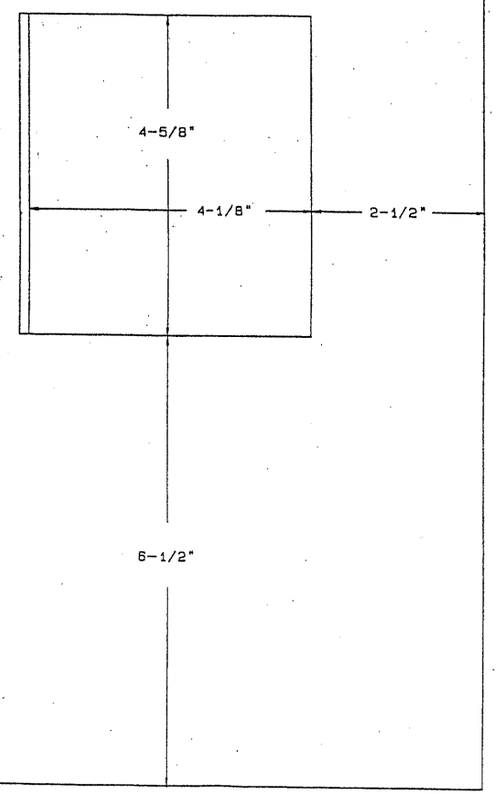

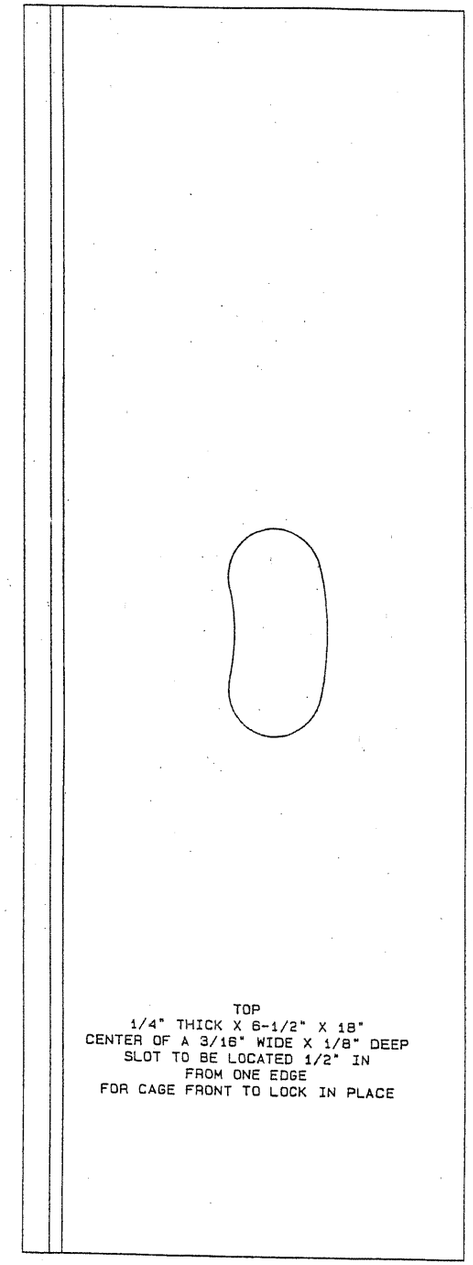

TOP
1/4" THICK X 6-1/2" X 18"
CENTER OF A 3/16" WIDE X 1/8" DEEP
SLOT TO BE LOCATED 1/2" IN
FROM ONE EDGE
FOR CAGE FRONT TO LOCK IN PLACE

DOOR
1/4" THICK X 4-1/4" WIDE X
4-5/8" HIGH
60° CHAMFER ON ONE EDGE
ONLY - FIT DOOR TO
OPENING IN RIGHT SIDE

THE NATIONAL FINCH SOCIETY
SHOW CAGE PLANS - CAGE #3

FALSE TOP
1/2" THICK X 6" X 17-1/2"
30° CHAMFER ON BOTH EDGES PARALLEL TO EACH OTHER

BACK
1/4" THICK X 13-7/8" X 18"

BOTTOM
1/4" THICK X 10" X 18"

THE NATIONAL FINCH SOCIETY
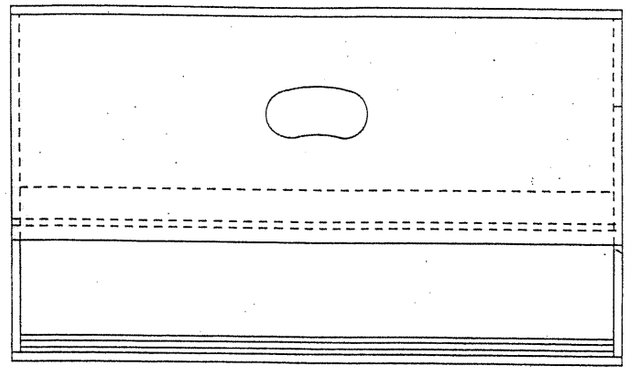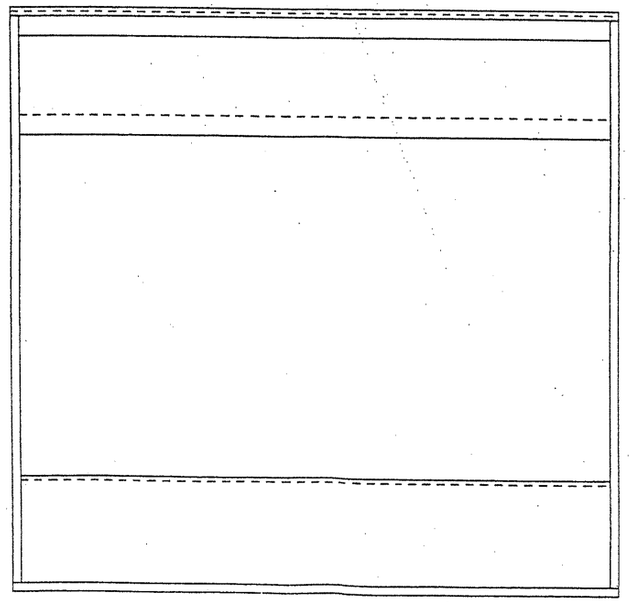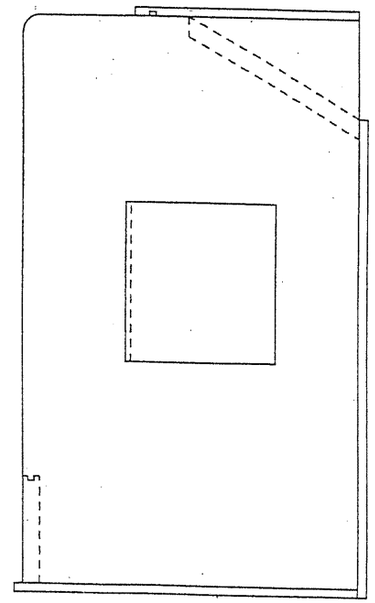
SHOW CAGE PLANS - CAGE #3